














## Language Arts











Category Words: Animal Parts Name each animal. Point to the ears, eyes, mouth, and nose on two


- Put a marker on the animals that have wings.
  Put a marker on the animals that have fur.
- 3. Put a marker on the animals that have tails.




Council of **International Schools** 

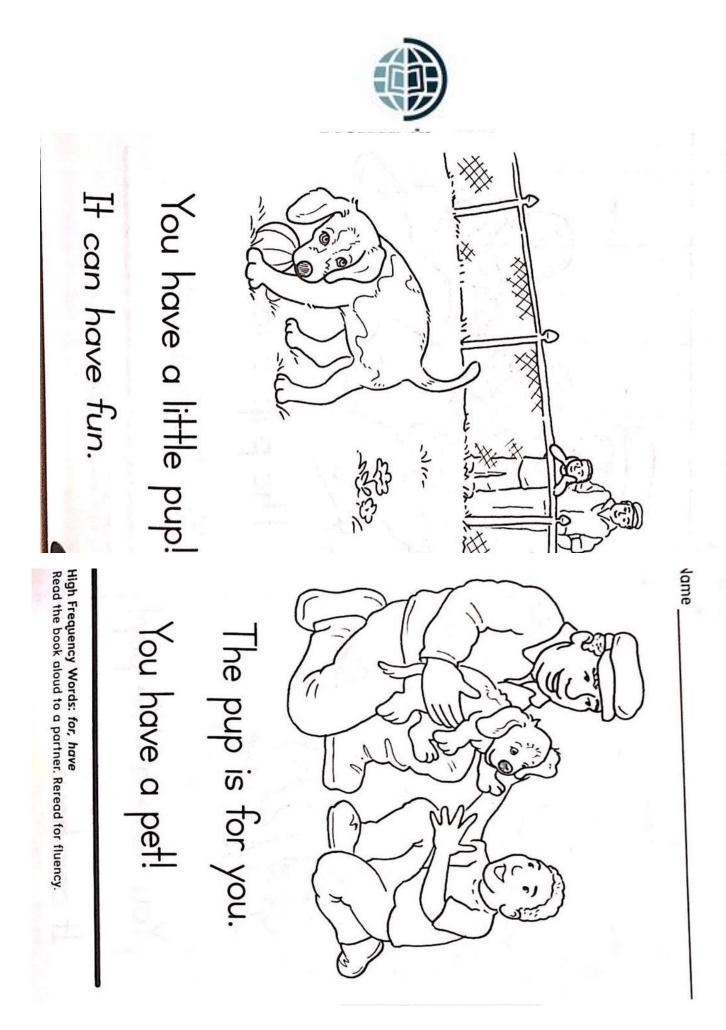




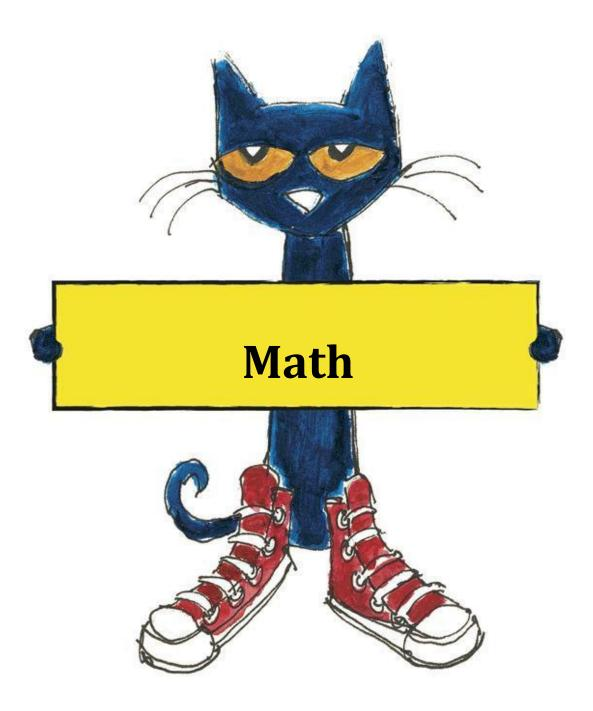














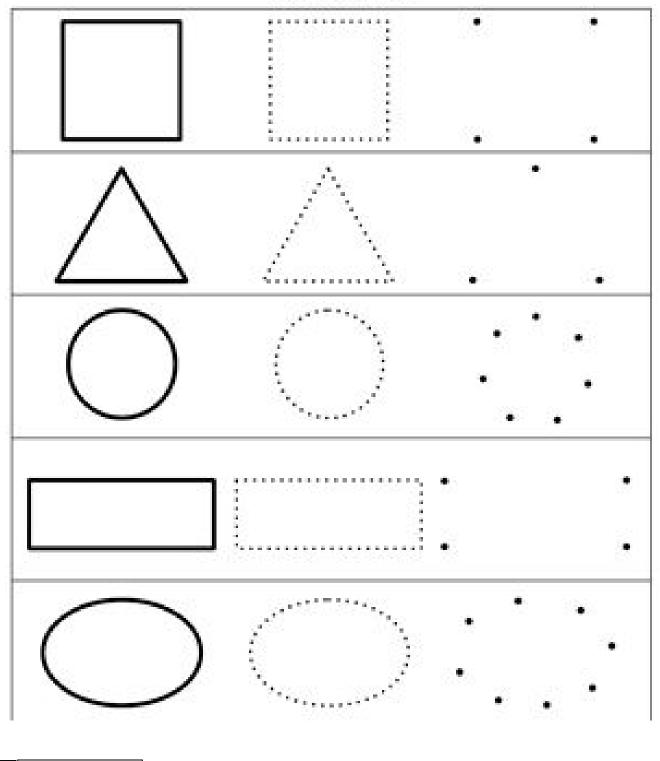






Name:

# Learning Shapes






















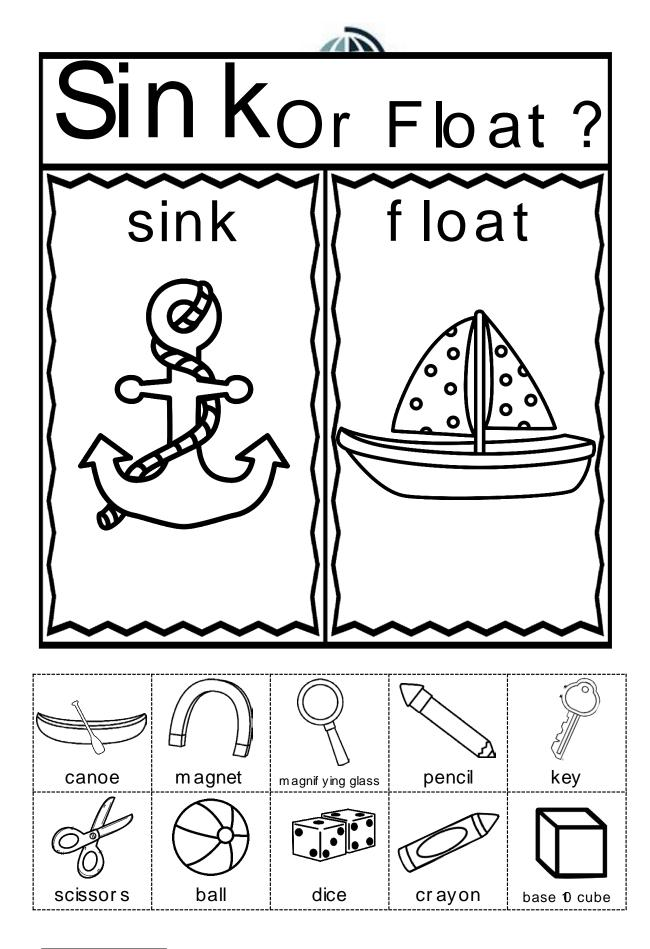
### **Science**



















### At home experiments

	OObleck Experimenti		
F	ob jec+	prediction	result
		float sink	float sink
	A CONTRACTOR OF A CONTRACTOR A C	float sink	float sink
		float sink	float Sink
		float sink	float sink
		float sink	float Sink





## **Online Resources**











#### Language Arts:

- <u>https://www.youtube.com/watch?v=RrIC8M38DNE&list=PLh</u> <u>7mlvgf0E6uWrFM7lMXKNhsNmQy7SRIP</u>
- <u>https://www.youtube.com/watch?v=CTOF6vAqOls</u>
- <u>www.starfall.com</u>
- <u>www.ixl.com</u>

#### Math:

- <u>www.ixl.com</u>
- <u>www.starfall.com</u>
- <u>https://www.youtube.com/watch?v=24Uv8Cl5hvl</u>

#### Science:

• <u>https://www.youtube.com/watch?v=2PpYpS8zFTA</u>

### <u>Please also check Class Dojo for instructional videos by</u> <u>teachers. Thank you!</u>





